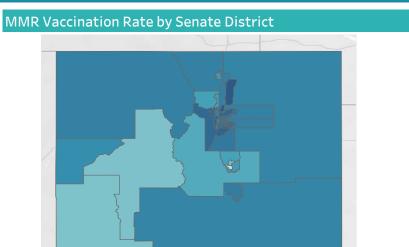
Immunization Facts and Figures: 2021-2022 Overview of Colorado's State Senate Districts

ÌÌÌÌÌÌÌ COLORADO



Quick Facts

In 2021-22, **70,387** K-12 students entered Colorado schools without protection from one or more vaccines.

Colorado has seen a **10% decline** in vaccine doses reported as administered across all pediatric and adolescent routine vaccines when comparing 2022 data to 2019 in the Colorado Immunization Information System (CIIS).

Hospital treatment for vaccine-preventable disease in 2020 and 2021 resulted in a combined **\$13 billion** in healthcare charges.

27,927 Colorado kids were hospitalized or went to an emergency room with vaccine-preventable diseases in 2021.

MMR Vaccination Coverage in Kindergartens by Senate District

96.9%

Numbers correspond to district. The green line indicates the 95% 2030 Healthy People goal for MMR vaccination coverage.

Percent Immunized for MMR

© 2023 Mapbox © OpenStreetMap

85.7%

MMR Vaccination Rate 95% 85% 80% 20 21 22 23 5 6 8 9 10 11 12 13 14 15 16 17 18 19 24 25 26 27 28 29 1 2 3 4 7 30 31 32 33 34 For more information, visit ImmunizeColorado.org

13123 E. 16th Ave. B281 Aurora, CO 80045 | icoffice@childrenscolorado.org

2021/2022 Immunization Data for Colorado Senate District 21

IMMUNIZE

How are schools in this district doing?

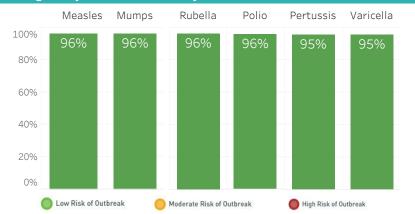
Of the 54 schools in this district, 35% achieve recommended vaccination levels that help ensure community immunity* for all school required vaccines.

This means that 15,603 students in this district attend a school that does not achieve high protection from the diseases prevented by school-required vaccines.

How many students might be excluded in the case of a measles outbreak?

Out of the 131,032 students in this district, 942 might be at risk of exclusion from school in the instance of a measles outbreak because they either have an exemption to the MMR vaccine on file or do not have a record of MMR vaccination.

Average Fully Immunized Rate by Vaccine in this District



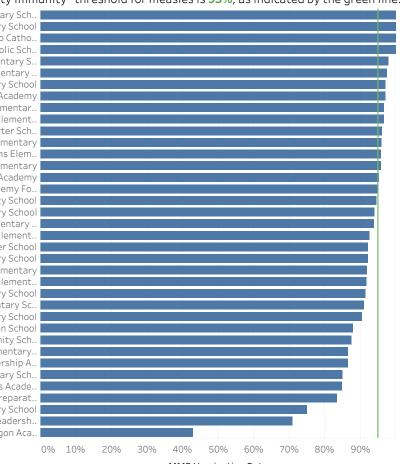
The bars above reflect the district's level of protection by disease, taking into account both community immunity levels and Healthy People 2020 Goals. For more information visit us at ImmunizeColorado.org.

* Community Immunity is achieved when enough people in the community - roughly 95% for a disease like measles - are vaccinated to protect against the spread of disease. Maintaining high vaccine coverage is especially important for those who cannot be vaccinated for medial reasons or those too young to recieve vaccines.

MMR Vaccination Rates by Kindergarten

Community Immunity* threshold for measles is **95%**, as indicated by the green line.

Rose Hill Elementary Sch., Flynn Elementary School Blessed Miguel Pro Catho .. Assumption Catholic Sch.. Harris Park Elementary S.. Sherrelwood Elementary ... Hanson Elementary School Colorado Stem Academy Coronado Hills Elementar.. John W Thimmig Element.. The Pinnacle Charter Sch.. Reunion Elementary Josephine Hodgkins Elem.. Turnberry Elementary Achieve Academy Westminster Academy Fo.. Welby Community School Monaco Elementary School Skyline Vista Elementary .. Arapahoe Ridge Element.. Belle Creek Charter School Alsup Elementary School Adventure Elementary Federal Heights Element.. Central Elementary School Mc Elwain Elementary Sc.. Kemp Elementary School Belleview Christian School Monterey Community Sch.. Second Creek Elementary.. Community Leadership A.. Fairview Elementary Sch., Metropolitan Arts Acade.. Tennyson Knolls Preparat.. Dupont Elementary School Colorado Sports Leadersh.. Ricardo Flores Magon Aca.



MMR Vaccination Rate

Data made possible through HB14-1288 and subsequent rulemaking which requires schools and licensed child care centers to annually report immunization and exemption rates to the Colorado Department of Public Health and Environment (CDPHE).